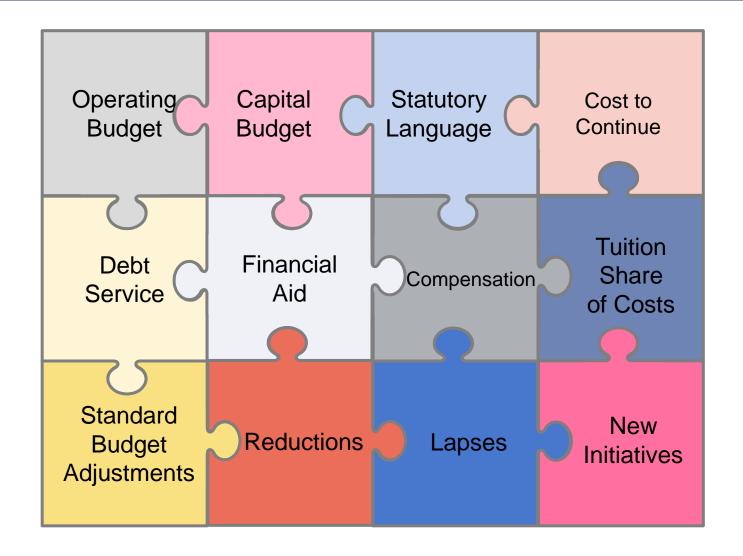
Biennial Budget Picture



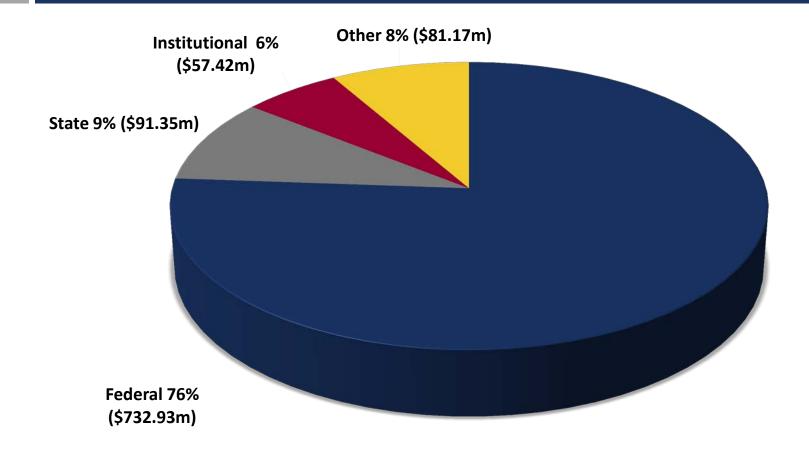




2015-17 BIENNIAL BUDGET PRESENTATION FINANCIAL AID

Sources of Financial Aid 2012-2013

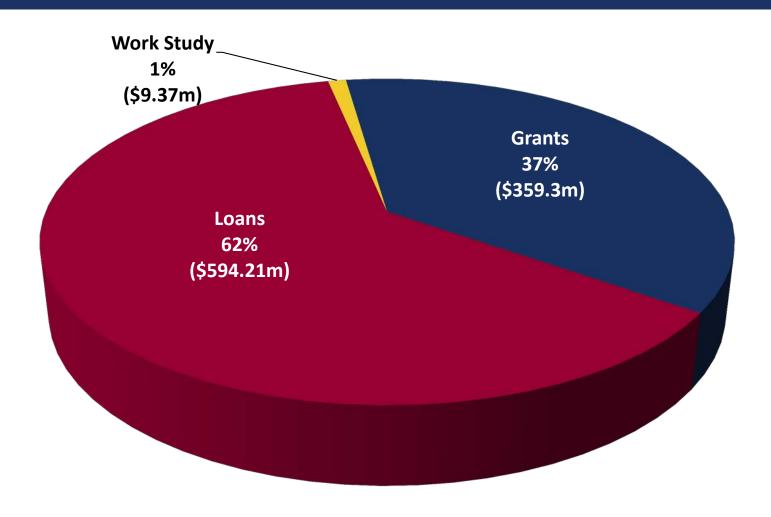
Wisconsin Resident Undergraduates





Types of Financial Aid 2012-13

Wisconsin Resident Undergraduates



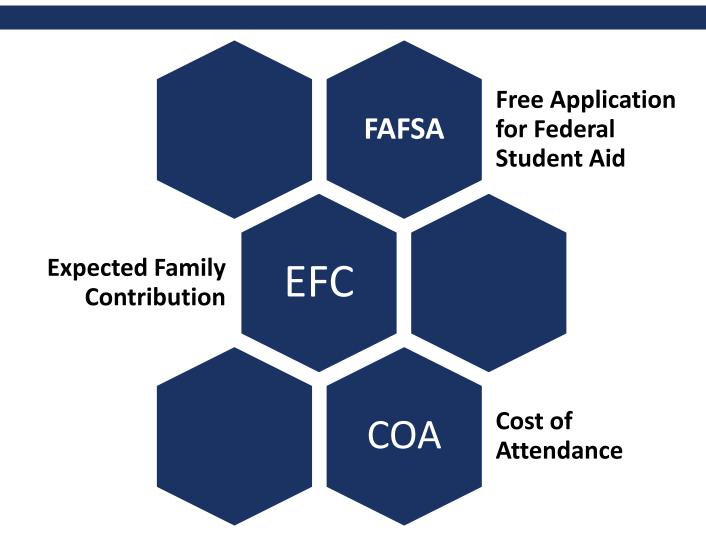


Primary Need-Based Grants for Wisconsin Resident UW Students 2012-13

	Pell Grants	Wisconsin Higher Education Grants (WHEG)		
Total Funds	\$158.6 M	\$58.3 M		
Recipients	42,976	31,767		
Average Grant	\$3,668	\$1,837		
Award Size	\$555 to \$5,550	\$764 to \$2,324		



What Determines Financial Aid?







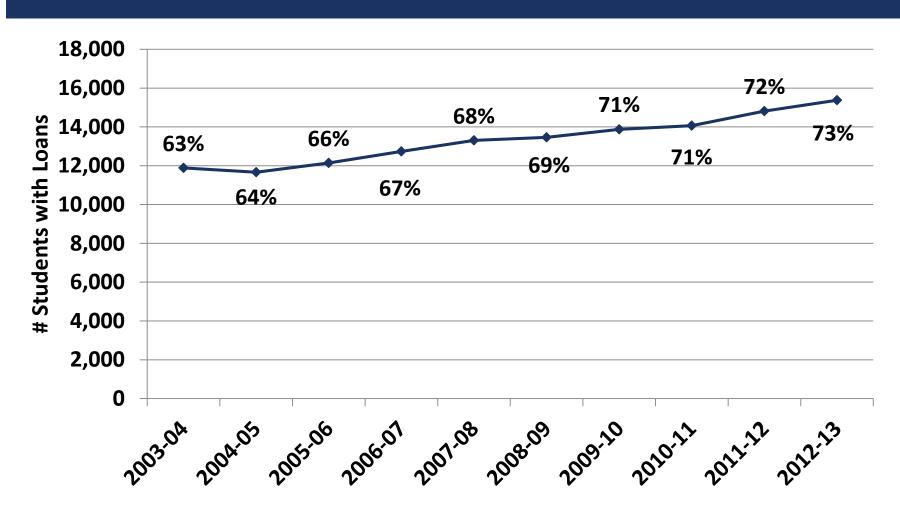
UW-Eau Claire 2013-14 Student Financial Aid Award Packages

7

Typical Family of Four Income 🗦	\$37,000	\$49,000	\$58,000	\$69,000	\$85,000
Cost to Attend	\$18,980	\$18,980	\$18,980	\$18,980	\$18,980
Expected Family Contribution	(\$0)	(\$2,000)	(\$3,500)	(\$5,500)	(\$10,000)
Need	\$18,980	\$16,980	\$15,480	\$13,480	\$8,980
Pell Grant	\$5,645	\$3,695	\$2,195	\$0	\$0
WI Covenant Grant	\$2,500	\$2,500	\$1,000	\$1,000	\$1,000
WHEG	\$2,324	\$1,544	\$959	\$0	\$0
SEOG	\$500	\$500	\$500	\$0	\$0
Blugold Grant	\$900	\$900	\$900	\$900	\$0
Sub. Stafford Loan	\$3,500	\$3,500	\$3,500	\$3,500	\$3,500
Perkins Loan	\$0	\$0	\$2,426	\$3,000	\$0
Unsub. Stafford Loan	\$1,611	\$2,000	\$2,000	\$2,000	\$2,000
Work Study	\$2,000	\$2,000	\$2,000	\$2,000	\$2,000
Unmet Student Need	\$0	\$341	\$0	\$1,080	\$480

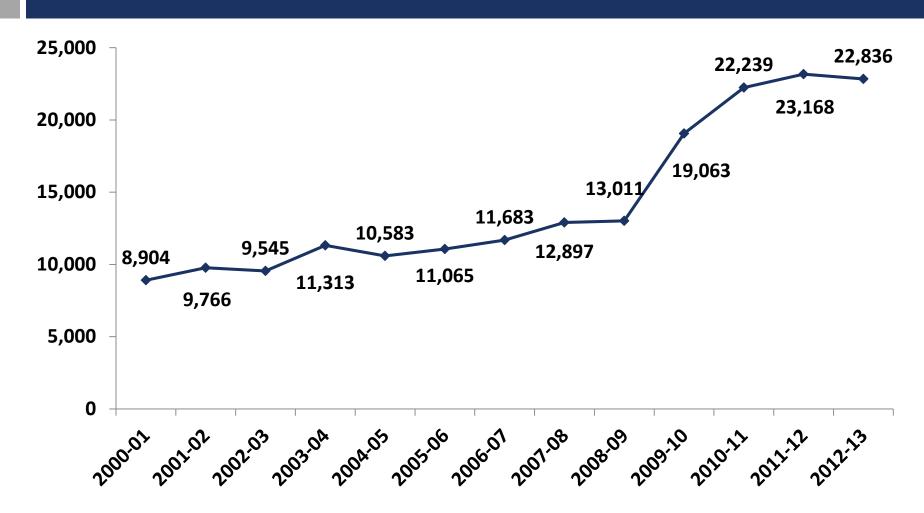


WI Resident Undergraduates with Student Loans at Graduation





Students with \$0 EFC



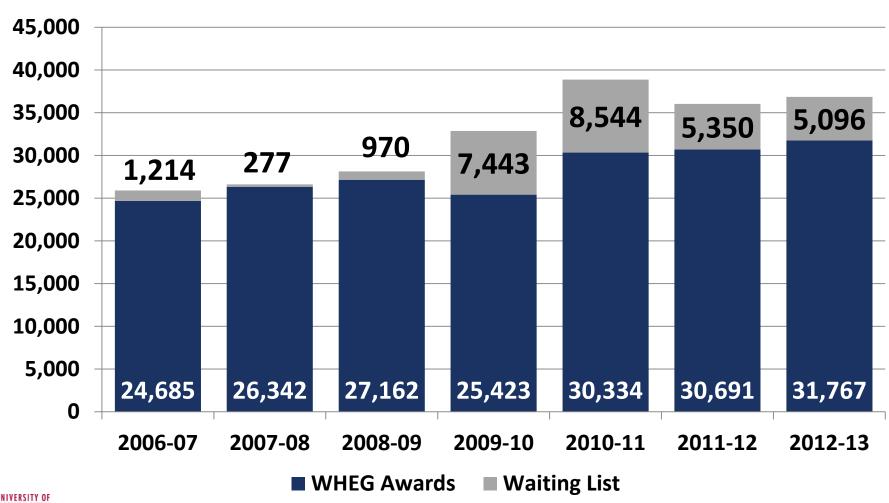


Historical WHEG Funding



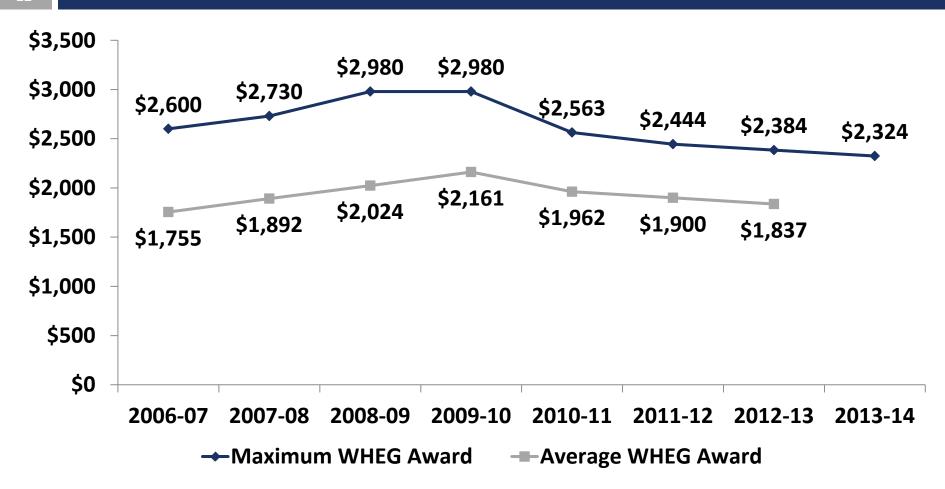


WHEG Unmet Need has Grown





WHEG Maximum & Average Award History





*Note: 2013-14 Average WHEG Awards are not available.



UW-Eau Claire 2013-14 Student Financial Aid Award Packages

13

Unmet Student Need	\$0	\$341	\$0	\$1,080	\$480
Work Study	\$2,000	\$2,000	\$2,000	\$2,000	\$2,000
Unsub. Stafford Loan	\$1,611	\$2,000	\$2,000	\$2,000	\$2,000
Perkins Loan	\$0	\$0	\$2,426	\$3,000	\$0
Sub. Stafford Loan	\$3,500	\$3,500	\$3,500	\$3,500	\$3,500
Blugold Grant	\$900	\$900	\$900	\$900	\$0
SEOG	\$500	\$500	\$500	\$0	\$0
WHEG	\$2,324	\$1,544	\$959	\$0	\$0
WI Covenant Grant	\$2,500	\$2,500	\$1,000	\$1,000	\$1,000
Pell Grant	\$5,645	\$3,695	\$2,195	\$0	\$0
Need	\$18,980	\$16,980	\$15,480	\$13,480	\$8,980
Expected Family Contribution	(\$0)	(\$2,000)	(\$3,500)	(\$5,500)	(\$10,000)
Cost to Attend	\$18,980	\$18,980	\$18,980	\$18,980	\$18,980
Typical Family of Four Income 🔿	\$37,000	\$49,000	\$58,000	\$69,000	\$85,000

WHEG Request Options

14				
Option 1:	Biennial Request: \$18.7m (\$9.35m annually)			
Eliminate Wait-List	Total Annual Funding: \$67.7m			
	RESULTS: Eliminate Wait-List (5,096) & Avg. Award \$1,837			
Option 2: Increase	Biennial Request: \$20.6m (10.3m annually)			
Awards to	Total Annual Funding: \$68.6m			
2009-10 Levels	RESULTS: Max Award: \$2,980 Avg. Award: \$2,161			
Option 3: Eliminate Wait-	Biennial Request: \$42.6m (\$21.3m annually)			
List & Increase Awards to 2009-10 Levels	Total Annual Funding: \$79.6m			
	RESULTS: Avg. Award: \$2,161 & eliminate wait-list (5,096)			



Questions and Discussion





FY14-15 ANNUAL BUDGET 2015-17 BIENNIAL BUDGET

March 6, 2014

Discussion Objectives

- Elements of annual operating budgets and biennial "budget" requests.
- Changes in the financial reporting and the review and approval of budgets and requests.
- How fund balances will be categorized and reported.



Increasing Financial Transparency

- Providing cash balances in the categorical format established by the LAB in the audit of FY12 balances; Report 13-17.
- Providing the Business and Finance Committee quarterly management reports of FY14 YTD revenue and expenses, and year-end projections. This process will be ongoing.
- > Reporting to the Business and Finance Committee projected year-end cash balances beginning in April based on the first three quarters of FY14.



Annual Budgets and Biennial Requests

Annual

- Revenue
- Expenses
- Fiscal Year
- Budget
- Actual

Biennial

Estimates

- 2-years: evolving
- Estimates



20 2016 2014 2015 July June August FY15 Annual Budget based on FY14 actuals & projections **Approve**



21 2016 2015 2014 July June August FY15 Annual Budget based on FY14 actuals & projections **Approve** 2015-17 Biennial Budget for FY16 & FY17 FY14 actuals available Request



22 2015 2016 2014 July June August FY15 Annual Budget based on FY14 actuals & projections **Approve** 2015-17 Biennial Budget for FY16 & FY17 FY14 actuals available Request **FY16 Annual Budget** based on FY15 actuals & projections **Approve**



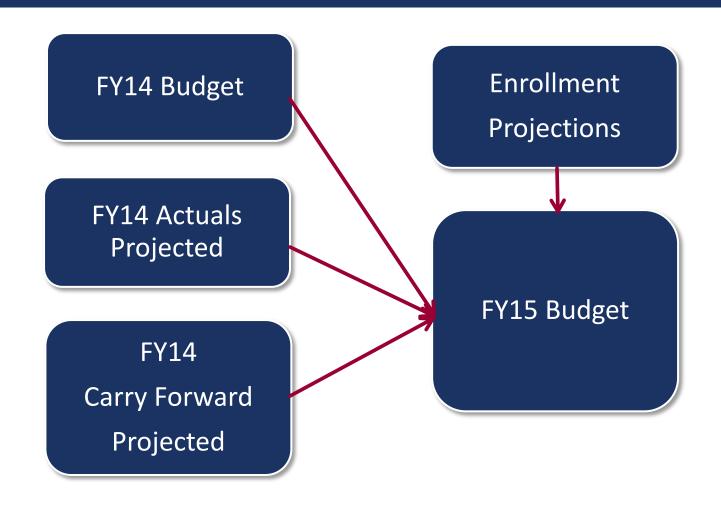
23 2016 2015 2014 July June August FY15 Annual Budget based on FY14 actuals & projections **Approve** 2015-17 Biennial Budget for FY16 & FY17 FY14 actuals available Request **FY16 Annual Budget** based on FY15 actuals & projections **Approve FY17 Annual Budget** based on FY16 actuals & projections **Approve**



24 2015 2016 2014 July June August FY15 Annual Budget 2017-19 Biennial based on FY14 actuals **Budget for FY18 & FY19** & projections FY16 actuals available **Approve** Request 2015-17 Biennial Budget for FY16 & FY17 FY14 actuals available Request **FY16 Annual Budget** based on FY15 actuals & projections **Approve FY17 Annual Budget** based on FY16 actuals & projections **Approve**

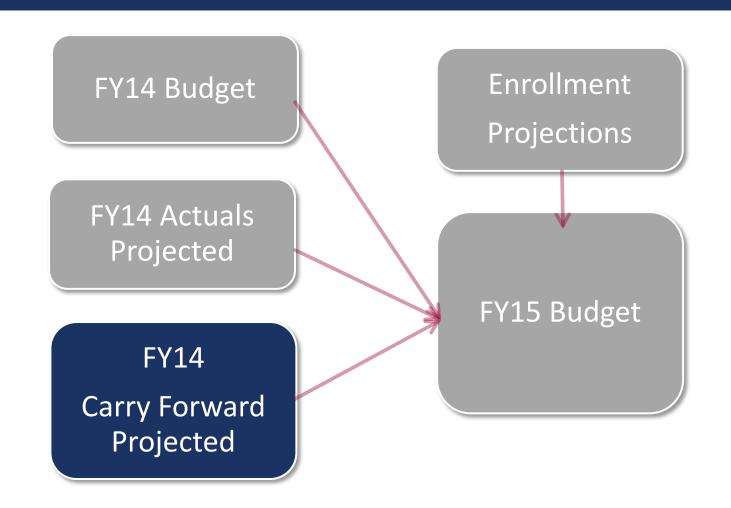


Factors of an Annual Budget





Factors of an Annual Budget





UW Colleges FY2012 - Audit

in thousands

Institution	Obligated	Planned	Designated	Reserves	Undocumented	Totals
Tuition & Fees	\$732	\$9,801		\$2,508	\$92	\$13,043
General Operations	\$46	\$2,040	\$1,216	\$1,613		\$4,914
Federal Indirect	\$28	\$53		\$601	\$46	\$728
Totals	\$807	\$11,803	\$1,216	\$4,721	\$139	\$18,685



UW Colleges FY2012 - Audit

in thousands

Institution	Obligated	Planned	Designated	Reserves	Undocumented	Totals
Tuition & Fees	\$732	\$9,801		\$2,508	\$92	\$13,043
Auxiliaries						\$2,671
General Operations	\$46	\$2,040	\$1,216	\$1,613		\$4,914
Other PR						\$1,105
Federal Indirect	\$28	\$53		\$601	\$46	\$728
Totals	\$807	\$11,803	\$1,216	\$4,721	\$139	\$22,461



Categorized Balances For Each Institution

in thousands





Major Issues to Address in the Biennial Request

- Unfunded Obligations (UW structural deficit)
- Fixed Cost Increases (cost-to-continue and debt service)
- Budget vs. Actual (carry forward balances)
- Tuition
- Compensation
- Financial Aid (Affordability)
- Initiatives (state priorities)



Preliminary Estimate of 2015-17 Funding Obligations

	Ongoing	Biennial
Funding Base Budget Cut and Flex Option	\$34 million	\$68 million
2013-15 Unfunded Tuition-Share Compensation Costs	\$28 million	\$56 million
2013-15 GPR Compensation Costs (Funded Through Compensation Reserve & 15-17 Budget)	\$57 million	\$114 million
2015-17 Estimated Fringe Benefit (GPR/Fee) Increases (UW & Compensation Reserve)	\$46 million	\$68 million

Rule of Thumb: Annual 1% Pay Plan increases require \$27 million ongoing (\$40 million biennially).

Excludes Utilities and Debt Service which will be added by DOA, and financial aid funding that will be requested by HEAB.



Questions and Discussion

